PHONETICS: PRAAT I

Dafydd Gibbon

Bielefeld University, Germany

JNU, Guangzhou, 2022-02-28

2022-02-28, JNU, Guangzhou

D. Gibbon: Phonetics in Translation Studies

1/42

OBJECTIVES

At the end of the course, participants should be able to...

- 1. record and analyse speech data with Praat
- 2. annotate speech data with Praat
- 3. extract duration information from a recording, using Praat
- 4. extract fundamental frequency information from a recording, using Praat
- 5. transfer Praat data to a spreadsheet (Excel, LibreOffice Calc, etc.)
- 6. create vowel formant charts
- 7. analyse speech timing

Motivation for using Praat:

Essential for providing, editing, analysing speech data for

- 1.Term papers
- 2. Research projects, theses
- 3. Clinical phonetics: diagnosis, therapy, assessment
- 4. Music analysis and synthesis basics
- 5. Preparation of teaching materials

COURSE PROGRAMME: PRAAT I

Basic functions of the Praat software:

- Speech recording principles: basic advice
- Recording your own voice
- Loading speech recordings

Visualising Waveform, Amplitude and intensity

- editing speech: selecting, zooming
- distinguishing consonants and vowels in the speech waveform of your own voice.

Vowel formant charts with a spreadsheet, using your Praat data.

You must have the following software on your laptops:

- 1. Praat (http://www.praat.org)
- 2. A spreadsheet application such as Microsoft Excel or LibreOffice Calc.

PRAAT: BASIC FUNCTIONALITY

Input:

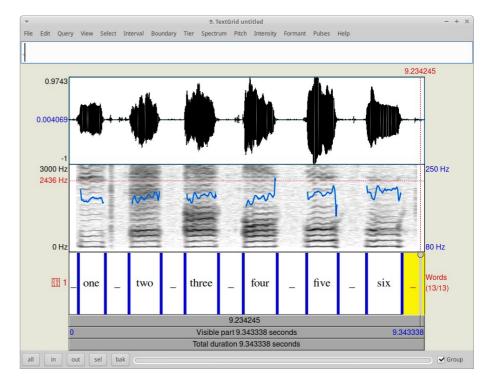
- recording speech from microphone or other sources
- reading from files

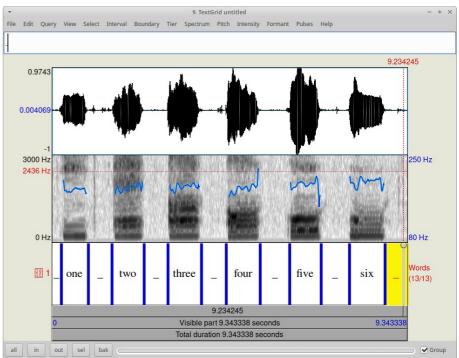
Methods:

- waveform selection and analysis
- spectral analysis
- frequency and intensity analysis
- transcription and annotation of speech
- speech synthesis

• Output:

- saving speech files
- saving files with analysis results:
 - annotations (TextGrid files)
 - fundamental frequency
 - spectral information





4/42

2022-02-28, JNU, Guangzhou

BUT FIRST OF ALL: PHONETIC BASICS

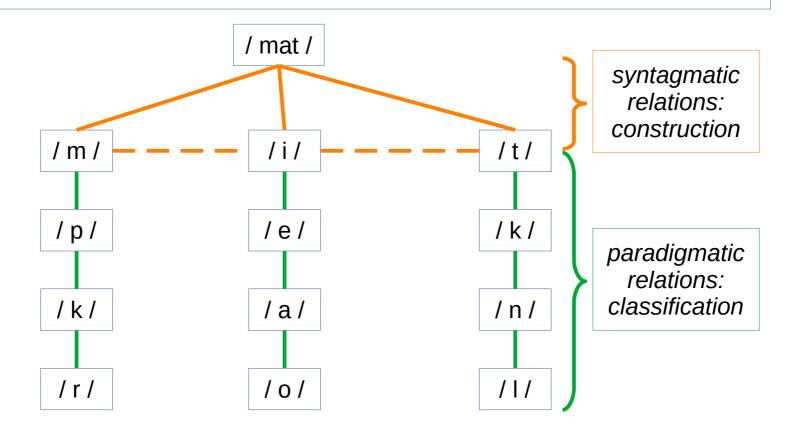
FROM PHONOLOGY TO PHONETICS

FROM PHONOLOGY TO PHONETICS

PHONOLOGY:

the linguistic modelling of sound representations in the dictionary as phonemes, syllables, word segments:

- sets of contrasting units in paradigmatic relations (classification)
- sequences linked units in syntagmatic relations (construction)



PHONETICS

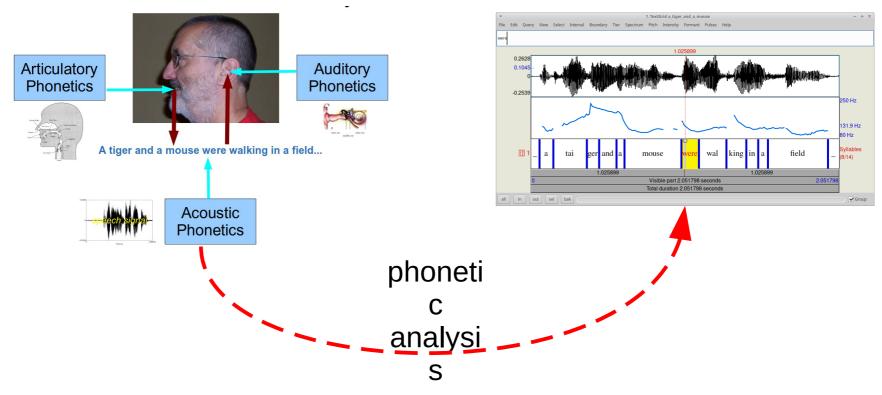
the phonetic cycle

PHONETICS

Phonetics:

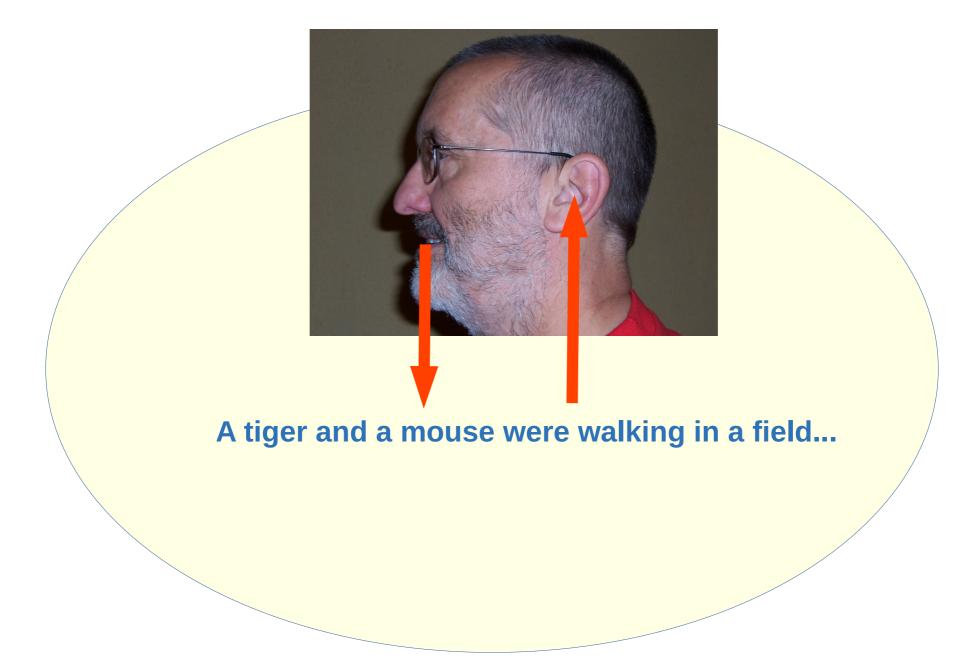
the perceptual, instrumental, experimental study of physical sounds in the phonetic cycle:

- production of speech
- transmission of speech
- perception of speech

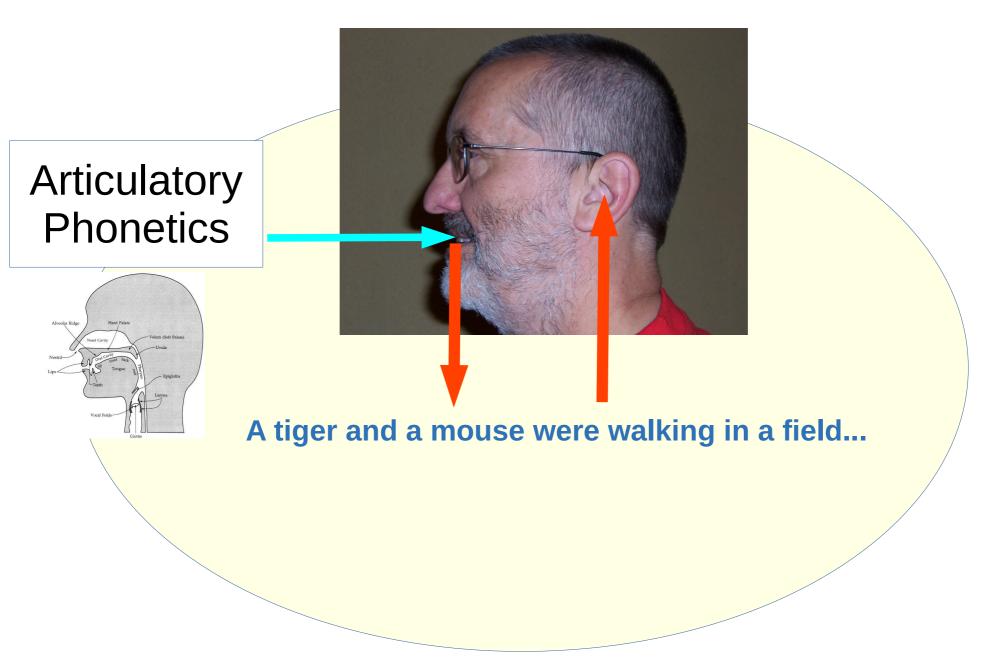


2022-02-28, JNU, Guangzhou

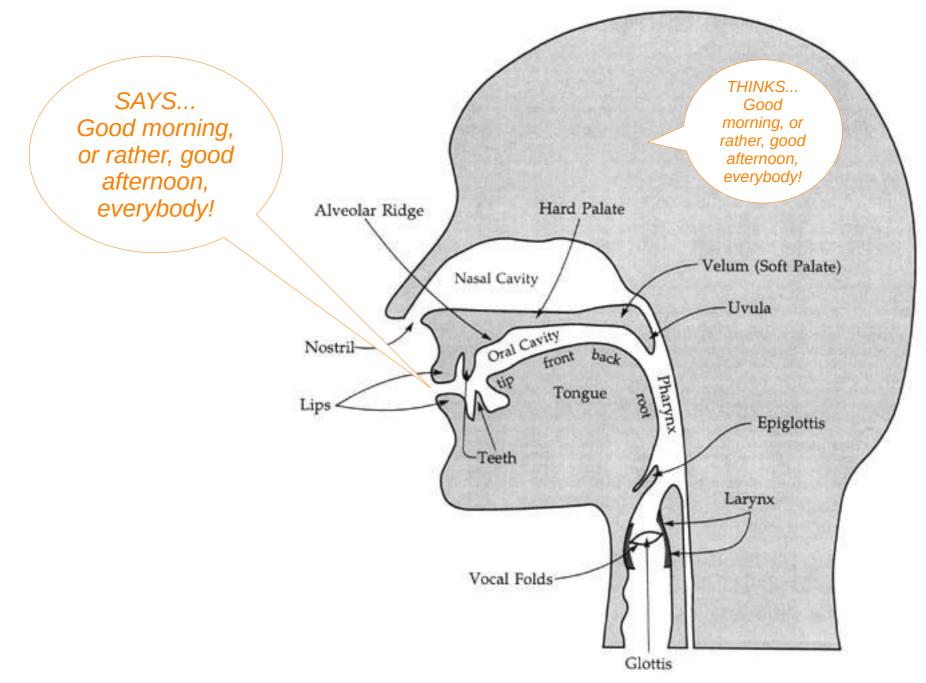
PHONETICS: the phonetic cycle



PHONETICS: the phonetic cycle

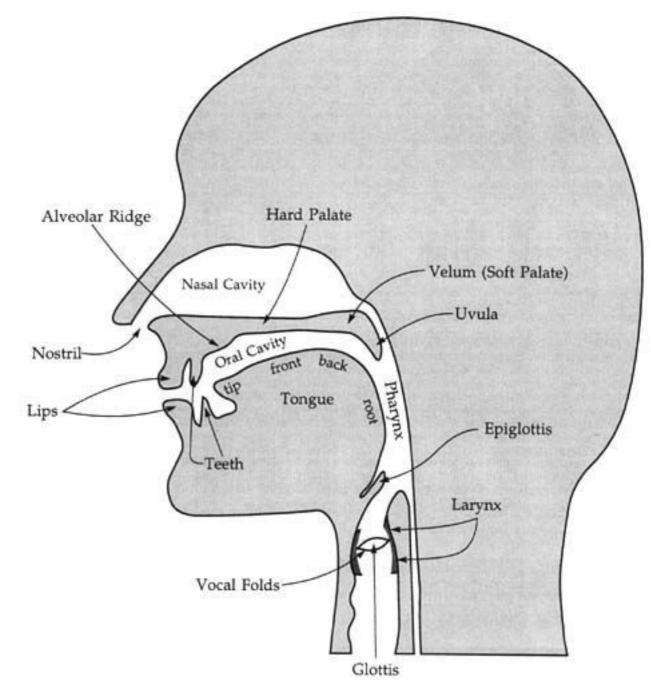


ARTICULATORY PHONETICS: speech production



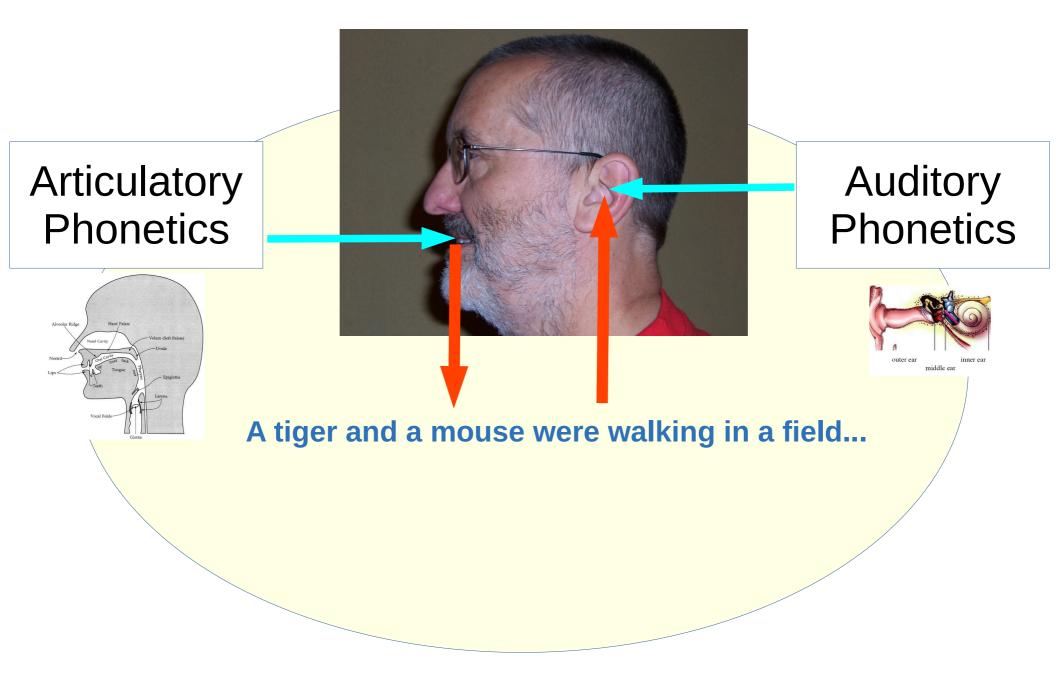
2022-02-28, JNU, Guangzhou

ARTICULATORY PHONETICS: speech production

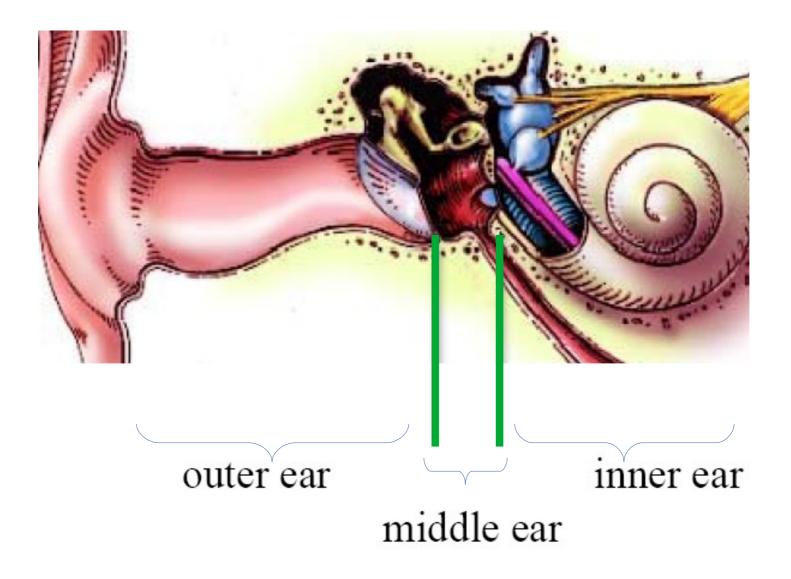


2022-02-28, JNU, Guangzhou

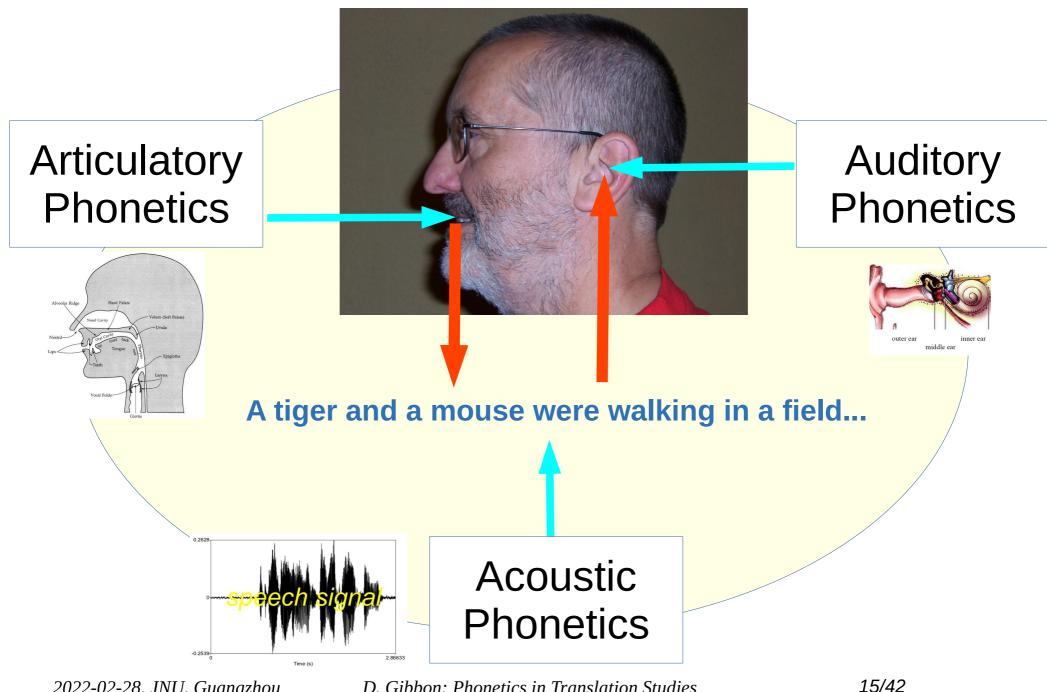
AUDITORY PHONETICS: speech perception



AUDITORY PHONETICS: speech perception

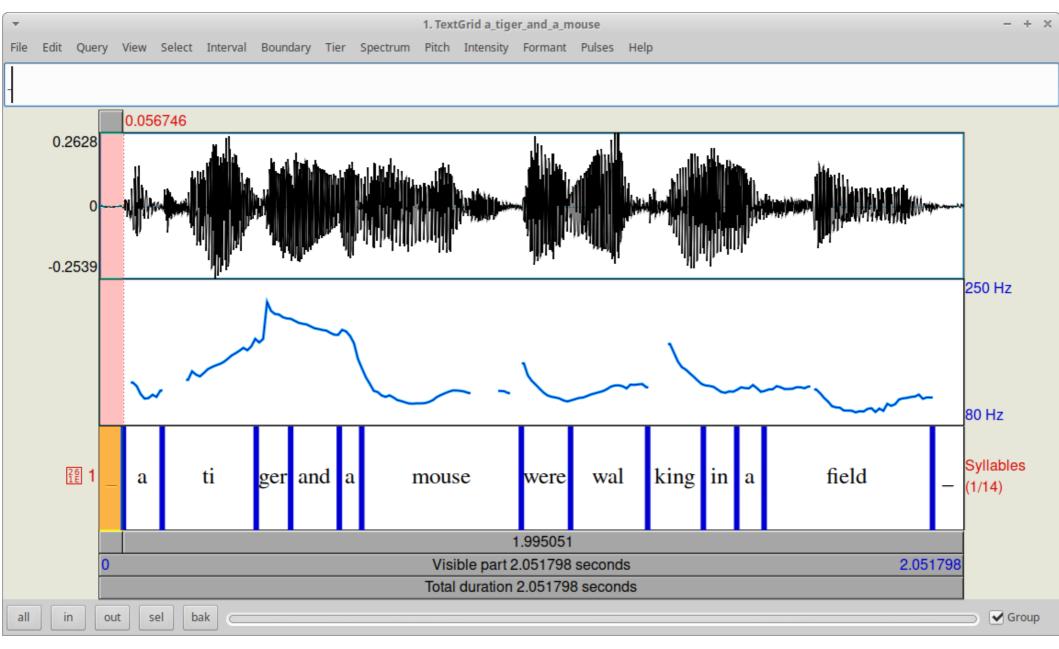


ACOUSTIC PHONETICS: speech transmission



2022-02-28, JNU, Guangzhou

ACOUSTIC PHONETICS: speech transmission



the Praat phonetic workbench

2022-02-28, JNU, Guangzhou

D. Gibbon: Phonetics in Translation Studies

16/42

IPA

THE INTERNATIONAL PHONETIC ASSOCIATION THE INTERNATIONAL PHONETIC ALPHABET

2022-02-28, JNU, Guangzhou

D. Gibbon: Phonetics in Translation Studies

17/42

The International Phonetic Alphabet

			,																			
	Bila	abial	Labio	dental	Der	ntal	Alveol	ar	Postalveo	lar	Retro	oflex	Pal	ata l	Ve	lar	Uv	ular	Phary	ngeal	Glo	ottal
Plosive	p	b					t c	ł			t	đ	c	ł	k	g	q	G			2	
Nasal		m		ŋ			r	l				η		ր		ŋ		Ν				
Trill		в					r	•										R				
Tap or Flap				\mathbf{V}			ſ	•				t										
Fricative	φ	β	f	v	θ	ð	S Z	Z	∫ 3	;	ş	Z,	ç	j	х	Ŷ	χ	R	ħ	ſ	h	ĥ
Lateral fricative							łĘ	3														
Approximant				υ			1	I				ŀ		j		щ						
Lateral approximant							1					l		λ		L						

Symbols to the right in a cell are voiced, to the left are voiceless. Shaded areas denote articulations judged impossible.

CONSONANTS (NON-PULMONIC)

CONSONANTS (PULMONIC)


Clicks	Voiced implosives	Ejectives
Ο Bilabial	6 Bilabial	, Examples:
Dental	d Dental/alveolar	p' Bilabial
(Post)alveolar	\int Palatal	t' Dental/alveolar
+ Palatoalveolar	g velar	k' Velar
Alveolar lateral	G Uvular	$\mathbf{S}^{\mathbf{'}}$ Alveolar fricative



Close

Open

ts kp



© 2015 IPA

OTHER SYMBOLS

${f M}$ Voiceless labial-velar fricative	${f C}$ ${f Z}$ Alveolo-palatal fricatives
W Voiced labial-velar approximant	1 Voiced alveolar lateral flap
${f q}$ Voiced labial-palatal approximant	\mathfrak{h} Simultaneous \int and \mathbf{X}
${f H}$ Voiceless epiglottal fricative	Affricates and double articulations
P Voiced epiglottal fricative	can be represented by two symbols
2 Epiglottal plosive	joined by a tie bar if necessary.

DIACRITICS Some diacritics may be placed above a symbol with a descender, e.g. $\check{\eta}$

Voiceless	ņ ģ	Breathy voiced	b a	Dental t	ģ
~ Voiced	şţ	~ Creaky voiced	b a	_ Apical t	đ
h Aspirated	th dh	Linguolabial	<u>t</u> <u>d</u>	Laminal t	d
More rounded	ò	W Labialized	$t^w d^w$	~ Nasalized	ẽ
Less rounded	Ś	J Palatalized	t ^j d ^j	n Nasal release	dn
Advanced	ų	Y Velarized	t ^v d ^v	Lateral release	d1
Retracted	e	Pharyngealized	t [°] d [°]	No audible release	d٦
Centralized	ë	~ Velarized or phar	yngealized	ł	
* Mid-centralized	ě	Raised	$\underline{e} \in \underline{\mathbf{I}} =$	voiced alveolar fricative)	
Syllabic	ņ	Lowered	ę (β=	voiced bilabial approximan	t)
Non-syllabic	ĕ	Advanced Tongue	e Root e		
* Rhoticity	∂°a.	Retracted Tongue	Root ę		

2022-02-28, JNU, Guangzhou

CONSONANTS (PULMONIC)

© 2015 IPA

The International Phonetic Alphabet

	Bilat	oial	Labio	dental	Der	ıtal	Alve	olar	Postal	veolar	Retro	oflex	Pal	atal	Ve	lar	Uvular		Phary	ngeal	Glo	ottal
Plosive	р	b					t	d			t	d	c	ł	k	g	q	G			?	
Nasal		m		ŋ				n				η		ր		ŋ		Ν				
Trill		в						r										R				
Tap or Flap				\mathbf{V}				ſ				t										
Fricative	φ	β	f	v	θ	ð	s	Z	ſ	3	ş	Z,	ç	j	x	Ŷ	χ	R	ħ	ſ	h	ĥ
Lateral fricative							ł	ß	•													
Approximant				υ				r				ŕ		j		щ						

Wow – all 7000 languages of the world, and only one page!

ə'tı∫ən

CONTOUR

ě or / Rising

Global rise

Global fall

Falling High rising

Low

rising

→ Rising falling

Linking (absence of a break)
 TONES AND WORD ACCENTS

LEVEL

ế or

| Extra

High

Mid

Low

Extra

Downstep

† Upstep

Back U • U

800

Λ **•** Э

a∙p

one wel.

,	More rounded	ò	W Labialized	t"	d"	Nasalized	e
c	Less rounded	Ś	j _{Palatalized}	tj	d^j	n Nasal release	dn
+	Advanced	ų	Y Velarized	t¥	d¥	l Lateral release	d^1
_	Retracted	e	۲ Pharyngealized	t٢	ds	No audible release	d٦
	Centralized	ë	∼ Velarized or phar	yngeali	zed	ł	
×	Mid-centralized	ě	Raised	ę	= Į -	voiced alveolar fricative)	
	Syllabic	ņ	Lowered	ę	β -	voiced bilabial approximan	it)
_	Non-syllabic	ĕ	Advanced Tongu	e Root	ę		
τ	Rhoticity	ð a	Retracted Tongue	Root	ę		

2022-02-28, JNU, Guangzhou

D. Gibl

The International Phonetic Alphabet

The concept of the IPA was first suggested by Otto Jespersen in a letter to Paul Passy of the International Phonetic Association

It was developed by A.J. Ellis, Henry Sweet, Daniel Jones, and Passy in the late 19th century. ...

It was first published in 1888 and was revised several times in the 20th and 21st centuries.

(But actually the idea goes back to Alexander Graham Bell, the inventor of the telephone – and to all the cultures who have invented alphabetic scripts!)

CONSONANT	rs (p	ULM	ONIC))																C	2015	IPA
	Bil	abial	Labio	odental	Den	ıtal	Alve	olar	Postal	veolar	Retro	oflex	Pal	ata l	Ve	lar	Uv	ular	Phary	ngeal	Glo	ttal
Plosive	p	b					t	d			t	đ	c	ł	k	g	q	G			2	
Nasal		m		ŋ				n				η		ր		ŋ		Ν				
Trill		в						r										R				
Tap or Flap				\mathbf{V}				ſ				t										
Fricative	φ	β	f	v	θ	ð	s	Z	ſ	3	ş	Z,	ç	j	х	Ŷ	χ	R	ħ	ſ	h	ĥ
Lateral fricative							ł	ß														
Approximant				υ				I.				ŀ		j		щ						
Lateral								1				1		λ		L						

Symbols to the right in a cell are voiced, to the left are voiceless. Shaded areas denote articulations judged impossible.

VOWELS

Close-mid

Open-mid

Open

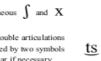
kp

Close

CONSONANTS (NON-PULMONIC)

Clicks	Voiced implosives	Ejectives
Ο Bilabial	6 Bilabial	, Examples:
Dental	d Dental/alveolar	p' Bilabial
(Post)alveolar	∱ Palatal	t' Dental/alveolar
+ Palatoalveolar	g velar	k' Velar
Alveolar lateral	G Uvular	\mathbf{S}^{*} Alveolar fricative

```
OTHER SYMBOLS
M Voiceless labial-velar fricative
                                      C Z Alveolo-palatal fricatives
                                          Voiced alveolar lateral flap
W Voiced labial-velar approximant
U Voiced labial-palatal approximant h
                                            Simultaneous and X
H Voiceless epiglottal fricative
                                      Affricates and double articulations
Y Voiced epiglottal fricative
                                      can be represented by two symbols
                                      joined by a tie bar if necessary.
 2 Epiglottal plosive
```



DIACRITICS Some diacritics may be placed above a symbol with a descender, e.g. $\check{\Pi}$

0	Voiceless	ņ	ģ		Breathy voiced	þ	a		Dental	ţ	ď
~	Voiced	ŝ	ţ	~	Creaky voiced	þ	a	Ľ	Apical	ţ	đ
h	Aspirated	th	d^{h}	8	Linguolabial	ţ	ğ		Laminal	ţ	ģ
,	More rounded	ò		w	Labialized	t^{w}	d^{w}	~	Nasalized		ẽ
	Less rounded	Ś		j	Palatalized	tj	dj	n	Nasal release		dn
	Advanced	ų		¥	Velarized	t¥	dY	1	Lateral release		d^1
_	Retracted	ē		r	Pharyngealized	t٢	ds	٦	No audible relea	se	d
	Centralized	ë		~	Velarized or phary	ngealiz	zed	ł			
×	Mid-centralized	ě		1	Raised	ę	= Į -	voic	ed alveolar fricati	ve)	
,	Syllabic	ņ		Ŧ	Lowered	ę (β-	voic	ed bilabial approx	iman	t)
_	Non-syllabic	ĕ		4	Advanced Tongue	Root	ę				
τ	Rhoticity	\mathfrak{I}	æ	F	Retracted Tongue	Root	ę				

Front Central Back uu • u 1 • X ΙY υ e∖ø -**∝**∳o 2) æ Λ ∳ Э æ Where symbols appear in pairs, the one to the right represents a rounded vowel. SUPRASEGMENTALS Primary stress .founə'tı∫ən Secondary stress Long e: e' Half-long Extra-short ĕ Minor (foot) group Major (intonation) group Syllable break ______.Ji.ækt Linking (absence of a break) TONES AND WORD ACCENTS LEVEI CONTOUR | Extra ế or ě or / Rising High Falling High - Mid Low Low rising Extra Rising fallin Downstep Global rise

Unsten

Solobal fall

2022-02-28, JNU, Guangzhou

CONSONANTS (PULMONIC)

© 2015 IPA

The International Phonetic Alphabet

1. Consonants

2. Special consonants

3. Vowels

4. Consonant and vowel modifications

- 5. Phrasal prosody
- 6. Lexical prosody

2022-02-28, JNU, Guangzhou

consolutio	o (i onin	orac)												2015	
	Bilabial	Labiodental	Dental	Alveolar	Postalveolar	Retro	oflex	Palatal	Velar	Uvul	lar	Phary	ngeal	Glo	ttal
Plosive	рb			t d		t	đ	сj	kg	q	G			2	
Nasal	m	ŋ		n			η	ŋ	ŋ		Ν				
Trill	в			r							R				
Tap or Flap		v		ſ			τ								
Fricative	φβ	f v	θð	sΖ	∫ 3	ş	Z,	çį	хγ	χ	R	ħ	ſ	h	ĥ
Lateral fricative				łβ											
Approximant		υ		r			ŀ	j	щ						
Lateral approximant				1			l	У	L						

Symbols to the right in a cell are voiced, to the left are voiceless. Shaded areas denote articulations judged impossible.

CONSONANTS (NON-PULMONIC)

OTHER SYMBOLS

M Voiceless labial-velar fricative

W Voiced labial-velar approximant

H Voiceless epiglottal fricative

Y Voiced epiglottal fricative

2 Epiglottal plosive

Voiceless

Voiced

Aspirated

More rounded

Less rounded

Advanced

Retracted

Syllabic

Non-syllabic

Rhoticity

D. Gibi

Centralized

Mid-centralized

h

U Voiced labial-palatal approximant h

n d

ŝ

Э

Э

u

e

ë

ě

n

e

o a

ţ

w

J

s

th dh

Clicks	Voiced implosives	Ejectives
🛈 Bilabial	6 Bilabial	, Examples:
Dental	d Dental/alveolar	p' Bilabial
(Post)alveolar		t' Dental/alveolar
+ Palatoalveolar	g velar	k' velar
Alveolar lateral	G Uvular	$\mathbf{S}^{\mathbf{'}}$ Alveolar fricative

C Z Alveolo-palatal fricatives

Affricates and double articulations

can be represented by two symbols joined by a tie bar if necessary.

Breathy voiced

Creaky voiced

Linguolabial

Labialized

Palatalized

Pharyngealized

~ Velarized or pharyngealized

Advanced Tongue Root

Retracted Tongue Root

Y Velarized

Raised

Lowered

Voiced alveolar lateral flap

Simultaneous and X

b а

b

tw

tj dj

t¥ d¥

t٢

e $- \mathbf{I}$

e −(β

а

d t

dw

 \overline{d}^{s}

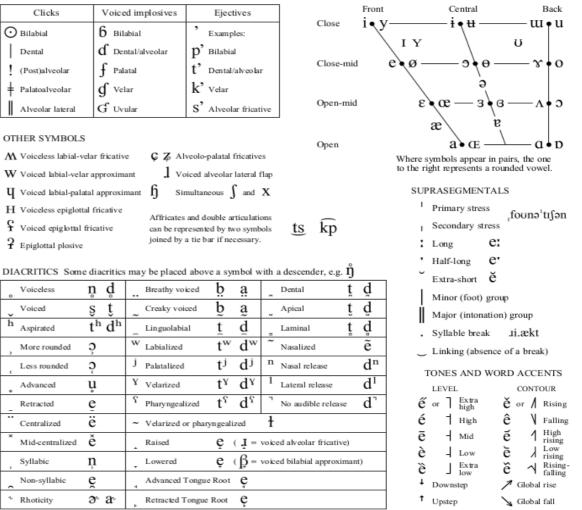
e

e

n

ł

VOWELS



The International Phonetic Alphabet

1. Consonants

CONSONANT	S (PU	JLM	ONIC)																	C	2015	IP.
	Bila	bial	Labio	iental	Dent	al	Alve	eolar	Postalv	eolar	Retro	oflex	Pal	atal	Ve	lar	Uv	ular	Phary	ngeal	Glo	ttal
Plosive	р	b					t	d			t	d	c	ł	k	g	q	G			2	
Nasal		m		ŋ				n				η		ŋ		ŋ		Ν				
Trill		в						r										R				
Tap or Flap				\mathbf{V}				ſ				τ										
Fricative	φ	β	f	v	θ	ð	s	z	ſ	3	ş	Z,	ç	j	х	Y	χ	R	ħ	ſ	h	f
Lateral fricative							ł	ß														
Approximant				υ				r				ŀ		j		щ						
Lateral approximant								1				l		λ		L						


Symbols to the right in a cell are voiced, to the left are voiceless. Shaded areas denote articulations judged impossible.

CONSONANTS (NON-PULMONIC)

Clicks	Voiced implosives	Ejectives
🛈 Bilabial	6 Bilabial	, Examples:
Dental	d Dental/alveolar	p' Bilabial
(Post)alveolar	\int Palatal	t' Dental/alveolar
+ Palatoalveolar	g velar	k' Velar
Alveolar lateral	G Uvular	S' Alveolar fricative



ts kp



OTHER SYMBOLS

M	Voiceless labial-velar fricative	ç	Z A	Alveolo-palata	al fricati	ives	
w	Voiced labial-velar approximant		1	oiced alveol	ar latera	ıl flaş	<i>p</i>
Ч	Voiced labial-palatal approximant	ŋ	s	imultaneous	∫ and	i X	
н	Voiceless epiglottal fricative	Aff	ricate	es and double	articul	ations	2
£	Voiced epiglottal fricative			epresented by			
4	Epiglottal plosive	joir	ed by	y a tie bar if i	necessar	y.	

DIACRITICS Some diacritics may be placed above a symbol with a descender, e.g. $\check{\eta}$

211	terenties som	e una	ernres		y be placed about	c u syi	1000 1		a desectider, e.g	· • •	
0	Voiceless	ņ	ģ		Breathy voiced	þ	ä		Dental	ţ	ģ
~	Voiced	ŝ	ţ	~	Creaky voiced	þ	a	Ľ	Apical	ţ	đ
h	Aspirated	th	d^{h}	~	Linguolabial	ţ	ğ		Laminal	ţ	ģ
,	More rounded	ò		w	Labialized	tw	d^{w}	~	Nasalized		ẽ
c	Less rounded	Ş		j	Palatalized	tj	dj	n	Nasal release		d^n
	Advanced	ų		¥	Velarized	t¥	d¥	1	Lateral release		d1
_	Retracted	e		٢	Pharyngealized	t٢	ds	٦	No audible releas	se	d٦
	Centralized	ë		~	Velarized or phary	ngeali	zed	ł			
×	Mid-centralized	ě		1	Raised	ę	= I	voic	ed alveolar fricativ	/e)	
,	Syllabic	ņ		-	Lowered	ę	(β=	voic	ed bilabial approxi	iman	t)
_	Non-syllabic	ĕ		4	Advanced Tongue	Root	ę				
τ	Rhoticity	ð	æ	۲	Retracted Tongue	Root	ę				

2022-02-28, JNU, Guangzhou

CONSONANTS (DUI MONIC)

OTHER SYMBOLS

M Voiceless labial-velar fricative

W Voiced labial-velar approximant

H Voiceless epiglottal fricative

F Voiced epiglottal fricative

2 Epiglottal plosive

Voiceless

Aspirated

More rounded

Less rounded

Advanced

Retracted

Centralized

Syllabic

Rhoticity

Non-syllabic

Mid-centralized

Voiced

h

U Voiced labial-palatal approximant h

n d

ŝ

Э

Э

u

e

ë

ě

n

e

or a

ţ

th dh

@ 2016 ID A

The International Phonetic Alphabet

2. Special consonants

	Bilabial	Labiodental	Dental	Alveolar	Postalveolar	Retro	oflex	Pal	atal	Ve	lar	Uv	ular	Phary	ngeal	Glo	ottal
Plosive	рb			t d		t	d	c	ł	k	g	q	G			2	
Nasal	m	ŋ		n			η		ŋ		ŋ		Ν				
Trill	В			r									R				
Tap or Flap		v		ſ			t										
Fricative	φβ	f v	θð	s z	∫ 3	ş	Z,	ç	j	х	Y	χ	R	ħ	ſ	h	ĥ
Lateral fricative				4 3													
Approximant		υ		L			ŀ		j		щ						
Lateral approximant				1			l		λ		L						

Symbols to the right in a cell are voiced, to the left are voiceless. Shaded areas denote articulations judged impossible.

ts

Dental

Apical

Laminal

Nasalized

Nasal release

Clicks	Voiced implosives	Ejectives
Ο Bilabial	6 Bilabial	* Examples:
Dental	d Dental/alveolar	p' Bilabial
(Post)alveolar	f Palatal	t' Dental/alveolar
+ Palatoalveolar	g Velar	k' Velar
Alveolar lateral	G Uvular	S' Alveolar fricativ

C Z Alveolo-palatal fricatives

Affricates and double articulations

can be represented by two symbols joined by a tie bar if necessary.

Breathy voiced

Creaky voiced

Linguolabial

Labialized

Palatalized

Pharyngealized

~ Velarized or pharyngealized

Advanced Tongue Root e

Retracted Tongue Root

Y Velarized

Raised

Lowered

w

j

r

Voiced alveolar lateral flap

Simultaneous and X

b а

b

1

tw dw

tj

t¥ d¥

t٢ ds

e -(β

e (J

e

а

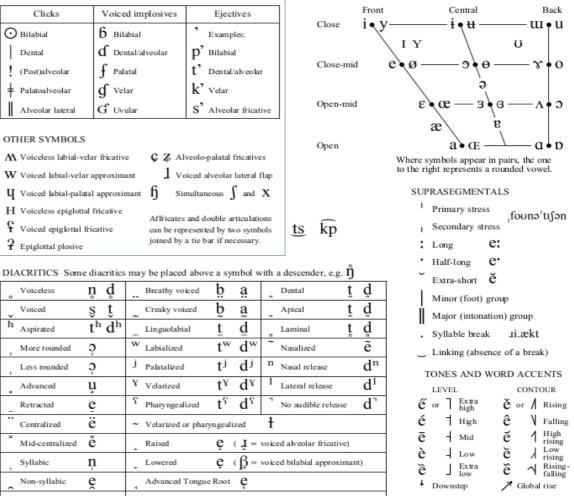
d

d)

n

ł

VOWELS



† Upstep

Global fall

2022-02-28, JNU, Guangzhou

The International Phonetic Alphabet

	Bila	abial	Labio	dental	Den	tal	Alveol	r Posta	veolar	Retr	oflex	Pal	atal	Ve	lar	Uvi	ılar	Phar	yngeal	Glo	ottal
Plosive	р	b					t c			t	đ	с	ł	k	g	q	G			?	
Nasal		m		ŋ			r				η		ր		ŋ		Ν				
Trill		в					r										R				
Tap or Flap				\mathbf{V}			ſ				t										
Fricative	φ	β	f	v	θ	ð	S Z	S	3	ş	Z,	ç	j	x	Ŷ	χ	R	ħ	ſ	h	ß
Lateral fricative							4 1-														
Approximant				υ			L				ŀ		j		щ						
Lateral approximant							1				l		λ		L						
	rs (N			· · · ·					_		vow	ELS	Enom				Contr				Dec
CONSONANT Clicks	IS (N			ONIC) implo	sives		Ejec	ives					Front	-			Centr			-	
	rs (N		/oiced	implo	sives	,	Ejec				VOW Close		Fron	y—			Centr			- w	
Clicks	TS (N	1	/oiced	implo		, p'	Examp	es:			Close			y	I Y		i•t	# — \	υ	- w	• 1
Clicks	-	6	Voiced Bilab	implos vial al/alveo			Examp Bilabia	es:						y	(Y Ø-			# — \	υ	- w	• 1
Clicks O Bilabial Dental	lar	6 d	Voiced Bilab Denta	implos vial al/alveo al		p' t' k'	Examp Bilabia Dental Velar	es: alv eo lar			Close	-mid		y	ø-		e-e	# — \	υ	- u - r	• '
Clicks O Bilabial Dental (Post)alveol	lar lar	f d f g	Voiced Bilab Denta	implos vial al/alveo al r		p' t' k'	Examp Bilabia Dental Velar	es:	e		Close	-mid		y			e-e	# — \	U G —	- u - r	• 1
Clicks Clicks Bilabia Dental (Post)alveol Palatoalveo Alveolar lat	lar lar leral	b d f g	Voiced Bilab Denta Palat Velas	implos vial al/alveo al r		p' t' k'	Examp Bilabia Dental Velar	es: alv eo lar	e		Close	-mid		y	ø-	æ	••• -•	₩ -3 -3	0 9 2	- u - r	• '
Clicks Bilabial Dental (Post)alveol Palatoalveo Alveolar lat OTHER SYMI	lar lar leral BOLS	f d f g g	Voiced Bilab Denta Palat Velat	implos sial al/alveo al r ar	lar	p' t' k' s'	Examp Bilabia Dental Velar Alveol	es: alveolar r fricativ			Close	-mid		y	Ø- E	æ	-9 -9	₩ - 3 ¢ Œ	р в е —	-ш -х -л	• 1 • (• ;
Clicks Clicks Bilabial Control	lar lar leral BOLS abial-v	S C C C C C C C C C C C C C C C C C C C	Voiced Bilab Dent Palat Velat Uval	implos vial al/alveo al r ar	lar Z A	p' t' k' s'	Examp Bilabia Dental Velar Alveol	es: alveolar r fricativ			Close Close Open	-mid		y	Ø- E	æ	a o	4 - 3 = -3 = -3 = -3 = -3 = -3 = -3 = -3	0 8 2 2 2 2 3 2 3 3 3 3 3 3 3 3 3 3 3 3 3	$-\mathbf{w}$ $-\mathbf{x}$ $-\mathbf{a}$	• 1 • (• ; • 1 ne
Clicks Bilabial Dental (Post)alveol Palatoalveo Alveolar lat OTHER SYMI	lar lar leral BOLS abial-v al-vela	S C C C C C C C C C C C C C C C C C C C	Voiced Bilab Dent: Palat Velai Uvel icative	implos sial al/alveo al ar ¢	lar Z A 1 V	p' t' k' s'	Examp Bilabia Dental Velar Alveol	es: alveolar r fricativ	φ		Close Close Open	-mid		y	Ø – E	ac ac	a of	4 - 3 = -3 = -3 = -3 = -3 = -3 = -3 = -3	B	$-\mathbf{w}$ $-\mathbf{x}$ $-\mathbf{a}$	• (• : • 1 ne

3. Vowels

Affricates and double articulations € Voiced epiglottal fricative can be represented by two symbols

2 Epiglottal plosive

ts kp joined by a tie bar if necessary.

DIACRITICS Some diacritics may be placed above a symbol with a descender, e.g. $\mathring{\mathbf{n}}$

211	terenties som	e unaennie.	may be praced above a symbol with a descender, e.g. IJ	
0	Voiceless	ņ ģ	Breathy voiced b a Dental t	ģ
~	Voiced	şţ	\sim Creaky voiced $b a$ Apical t	ģ
h	Aspirated	th dh	\sum_{α} Linguolabial $t \overset{\bullet}{\to} d$ Laminal $t \overset{\bullet}{\to}$	ģ
,	More rounded	ò	w Labialized t ^w d ^w ~ Nasalized	ẽ
c	Less rounded	Ś	^j Palatalized t ^j d ^j ⁿ Nasal release	dn
	Advanced	ų	Y Velarized tY dY Lateral release	d1
_	Retracted	e	${}^{\Gamma}$ Pharyngealized t^{Γ} d^{Γ} $\ $ No audible release	d
	Centralized	ë	~ Velarized or pharyngealized 1	
×	Mid-centralized	ě	Raised \mathbf{e} (\mathbf{I} = voiced alveolar fricative)	
	Syllabic	ņ	Lowered \mathbf{e} ($\mathbf{\beta}$ = voiced bilabial approximant)	,
_	Non-syllabic	ĕ	Advanced Tongue Root e	
ι	Rhoticity	ð a	Retracted Tongue Root C	

the fi	gin iep	counts a	a round	cu vun	ci.
SUP	RASE	GMENT	TALS		
I	Prima	ry stres:	s f	ουnəˈ	trlən
Т	Secon	dary str		00110	njen
:	Long		e:		
•	Half-l	ong	e		
5	Extra-	short	ĕ		
	Minor	(foot)	group		
Ú	Major	(intona	tion) g	roup	
	Syllat	le break	k J	i.ækt	
_	Linki	ıg (abse	nce of	a breal	k)
Г	ONES	AND V	WORD	ACCE	INTS
	LEVEI			CONTO	OUR
ế	or	Extra high	ě	or /	Rising
é	H	High	ê	N	Falling
ē	-	Mid	ĕ	- 1	High rising
è	4	Low	ĕ	k	Low rising
ề	L	Extra low	ĩ	く	Rising- falling
t	Downs	tep	1	Global	rise
t	Upstep	,	1	Global	fall

CONSONANTS (PULMONIC)

© 2015 IPA

The International Phonetic Alphabet

	~ `	-	/						_											-		
	Bila	abial	Labio	dental	Der	ıtal	Alveo	əlar	Postal	veolar	Retro	oflex	Pal	atal	Ve	lar	Uv	ular	Phary	ngeal	Glo	ttal
Plosive	р	b					t	d			t	đ	c	ł	k	g	q	G			2	
Nasal		m		ŋ				n				η		ր		ŋ		Ν				
Trill		в						r										R				
Tap or Flap				v				ſ				t										
Fricative	φ	β	f	v	θ	ð	s	Z	ſ	3	ş	Z,	ç	j	х	ş	χ	R	ħ	ſ	h	ĥ
Lateral fricative							4	Է														
Approximant				υ				r				ŀ		j		щ						
Lateral approximant								1				l		λ		L						

Symbols to the right in a cell are voiced, to the left are voiceless. Shaded areas denote articulations judged impossible.


CONSONANTS (NON-PULMONIC)

Clicks	Voiced implosives	Ejectives
Ο Bilabial	6 Bilabial	, Examples:
Dental	d Dental/alveolar	p' Bilabial
(Post)alveolar	∱ Palatal	t' Dental/alveolar
+ Palatoalveolar	g velar	k' Velar
Alveolar lateral	G Uvular	\mathbf{S}^{*} Alveolar fricative

VOWELS

Close

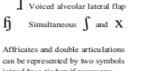
Open



OTHER SYMBOLS M Voiceless labial-velar fricative

- W Voiced labial-velar approximant U Voiced labial-palatal approximant h H Voiceless epiglottal fricative Yoiced epiglottal fricative
- joined by a tie bar if necessary. 2 Epiglottal plosive

o a



C Z Alveolo-palatal fricatives

kp ts

DL	ACRITICS Som	e dia	critics	ma	y be placed above	e a syr	nbol v	ith	a descender, e.g.	ŋ
0	Voiceless	ņ	ģ		Breathy voiced	þ	a		Dental	ţ
v	Voiced	ŝ	ţ	~	Creaky voiced	þ	a	Ľ	Apical	ţ
h	Aspirated	th	d^{h}	3	Linguolabial	Ĕ	ğ		Laminal	ţ
,	More rounded	ò		w	Labialized	t^{w}	dw	~	Nasalized	
,	Less rounded	ģ		j	Palatalized	tj	dj	n	Nasal release	
	Advanced	ų		Y	Velarized	t¥	d¥	1	Lateral release	
_	Retracted	ē		٢	Pharyngealized	t٢	ds	٦	No audible releas	æ
	Centralized	ë		~	Velarized or phary	ngeali	zed	ł		
×	Mid-centralized	ě		1	Raised	ę	= Į)	voic	ed alveolar fricativ	e)
,	Syllabic	ņ		+	Lowered	ę	(β=	voic	ed bilabial approxi	ma
	Non-syllabic	e			Advanced Tongue	Root	e			

Retracted Tongue Root

e

4. Consonant and vowel modifications

2022-02-28, JNU, Guangzhou

D. Gib

Rhoticity

The International Phonetic Alphabet

		-																				
	Bila	abial	Labio	dental	Der	ntal	Alveo	əlar	Postal	veolar	Retr	oflex	Pal	atal	Ve	lar	Uv	ular	Phary	ngeal	Glo	ttal
Plosive	р	b					t	d			t	đ	c	ł	k	g	q	G			2	
Nasal		m		ŋ				n				η		ր		ŋ		Ν				
Trill		в						r										R				
Tap or Flap				\mathbf{V}				ſ				t										
Fricative	φ	β	f	v	θ	ð	s	Z	ſ	3	ş	Z,	ç	j	х	Ŷ	χ	R	ħ	ſ	h	ĥ
Lateral fricative							ł	Է														
Approximant				υ				r				ŀ		j		щ						
Lateral approximant								1				l		λ		L						

Symbols to the right in a cell are voiced, to the left are voiceless. Shaded areas denote articulations judged impossible.

CONSONANTS (NON-PULMONIC)

OTHER SYMBOLS

M Voiceless labial-velar fricative

W Voiced labial-velar approximant

H Voiceless epiglottal fricative

F Voiced epiglottal fricative

2 Epiglottal plosive

Voiceless

Aspirated

More rounded

Less rounded

Advanced

Retracted

Syllabic

Non-syllabic

Rhoticity

Centralized

Mid-centralized

Voiced

h

U Voiced labial-palatal approximant h

n d

şt

Э

Э

u

e

ë

ě

n

e

o a

th dh

CONSONANTS (PULMONIC)

Clicks	Voiced implosives	Ejectives
Ο Bilabial	6 Bilabial	* Examples:
Dental	d Dental/alveolar	p' Bilabial
(Post)alveolar	f Palatal	t' Dental/alveolar
+ Palatoalveolar	g velar	k' Velar
Alveolar lateral	G Uvular	\mathbf{S}^{*} Alveolar fricative

C Z Alveolo-palatal fricatives

Affricates and double articulations

joined by a tie bar if necessary.

Breathy voiced

Creaky voiced

Linguolabial

W Labialized

Y Velarized

Raised

Lowered

Palatalized

Pharyngealized

~ Velarized or pharyngealized

Advanced Tongue Root e

Retracted Tongue Root

J

r

Simultaneous and X

b

h

tw dw

tj

t¥ d¥

t٢

e -(β

e (J

e

а


a

d

d)

 \overline{d}^{s}

VOWELS				
	- VO	w	100	1.5



© 2015 IPA

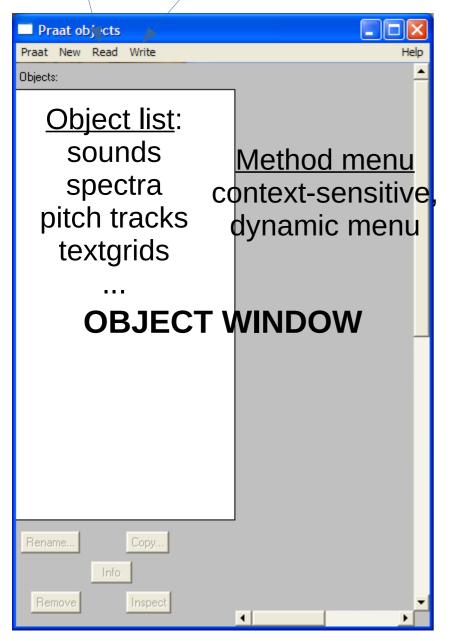
- 5. Phrasal prosody
- 6. Lexical prosody

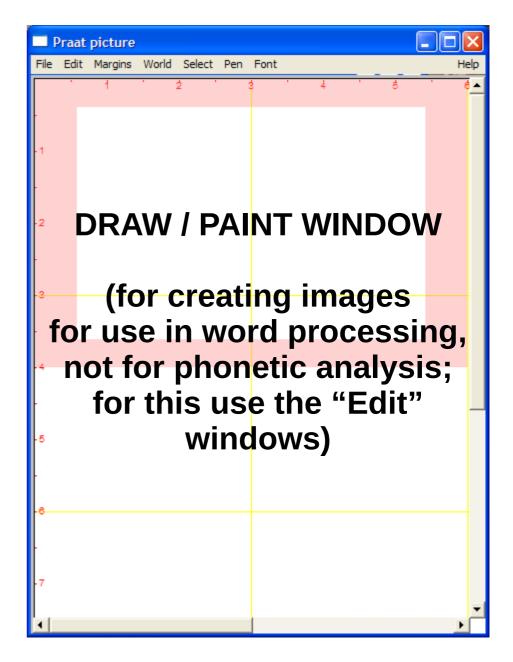
2022-02-28, JNU, Guangzhou

PRAAT OBJECTS AND PRAAT METHODS

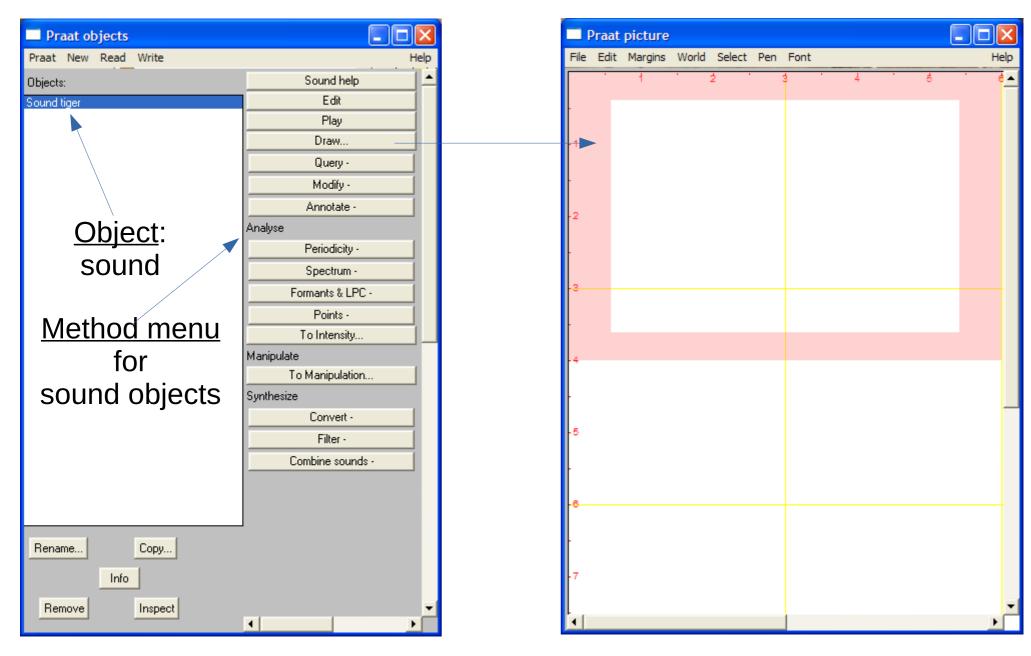
PRAAT WINDOWS

Load file Save file

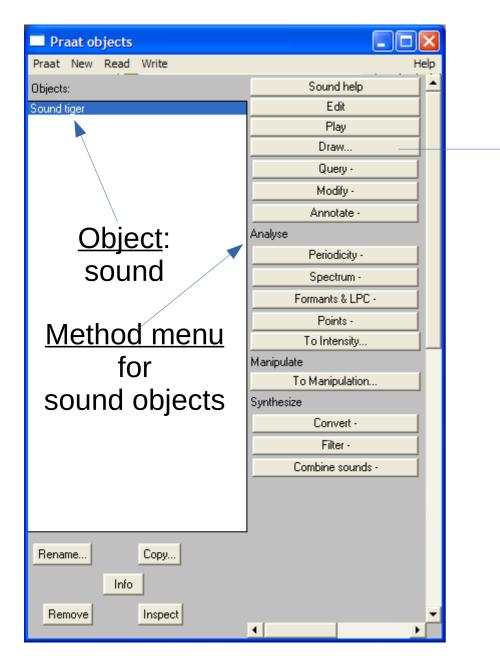


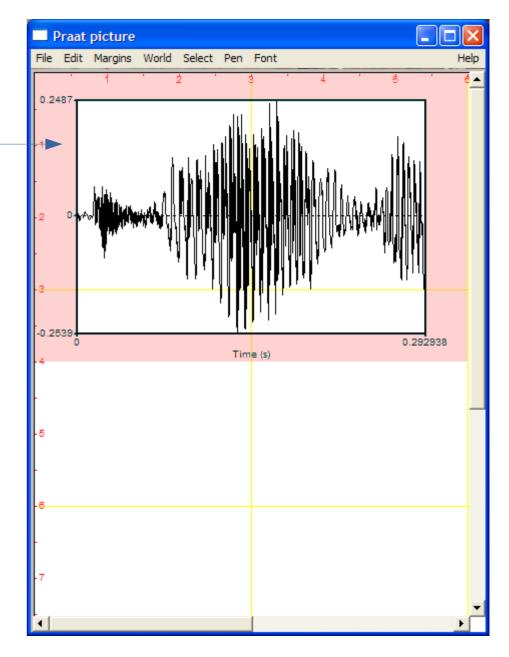


2022-02-28, JNU, Guangzhou

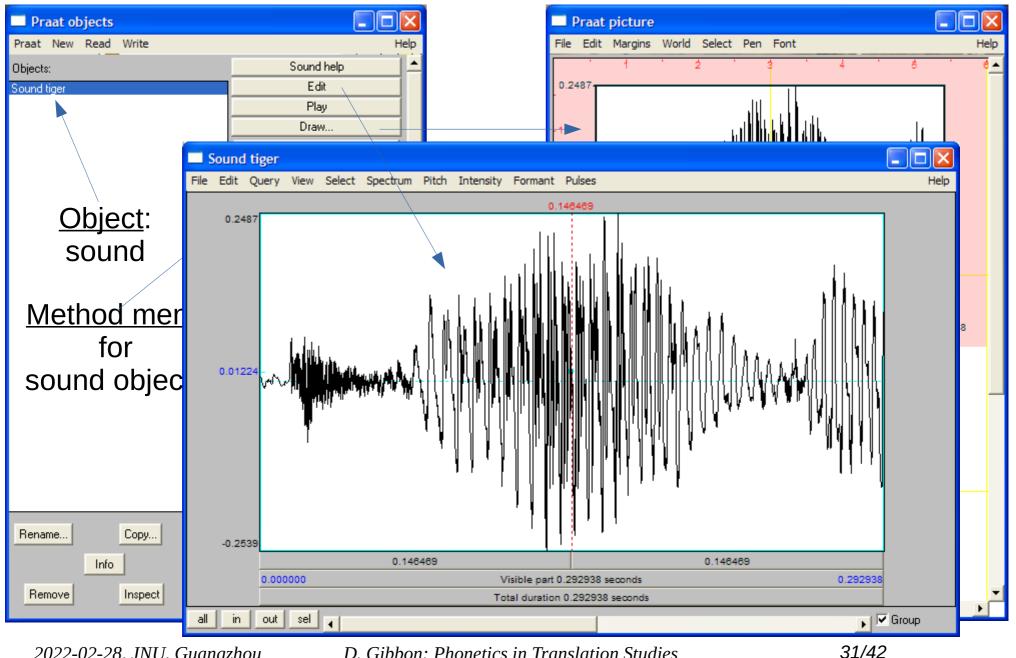


2022-02-28, JNU, Guangzhou

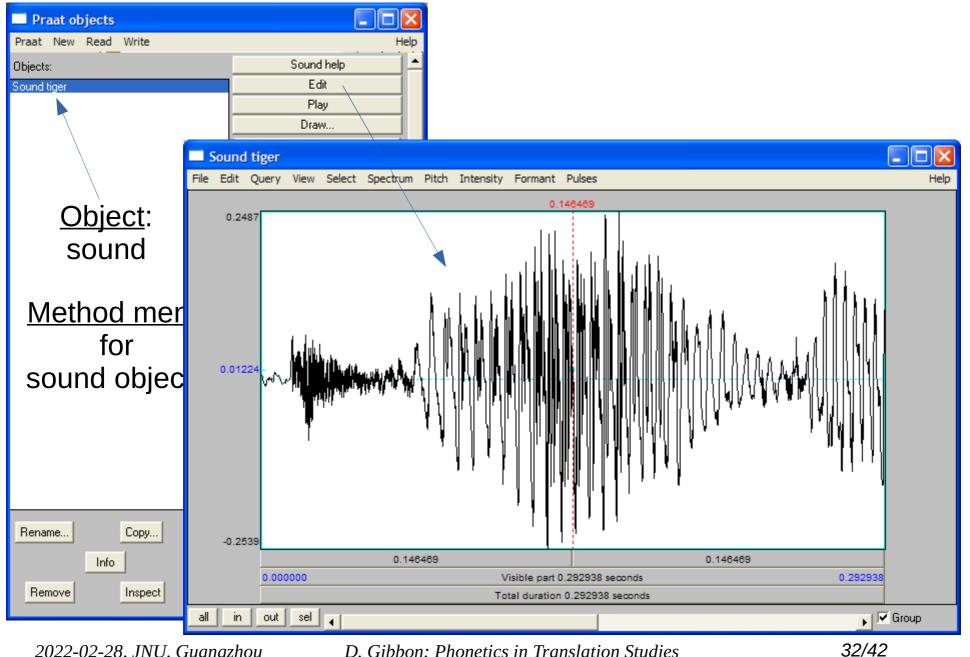




2022-02-28, JNU, Guangzhou

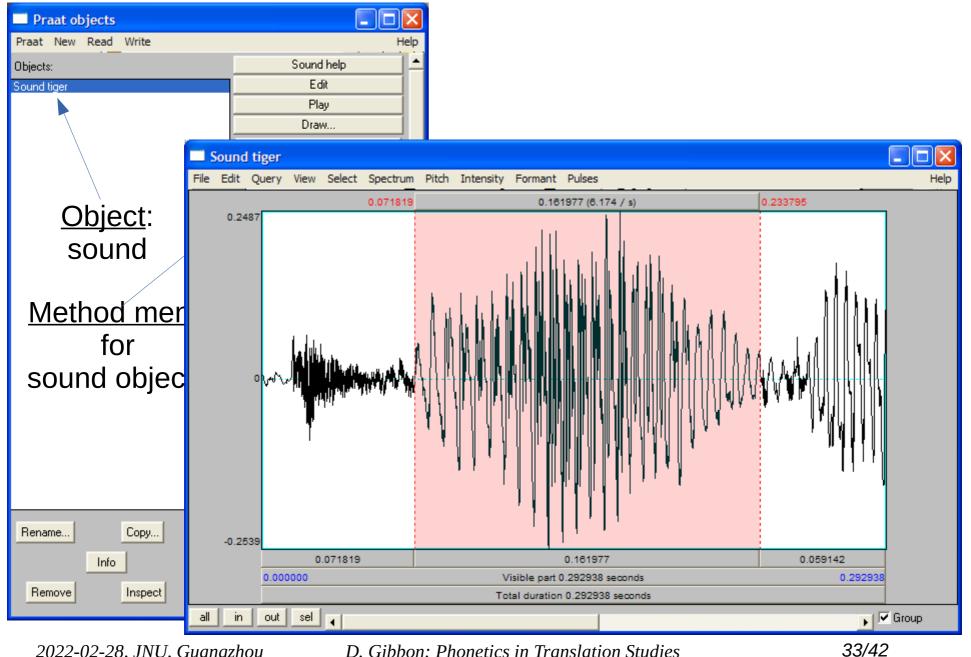


2022-02-28, JNU, Guangzhou



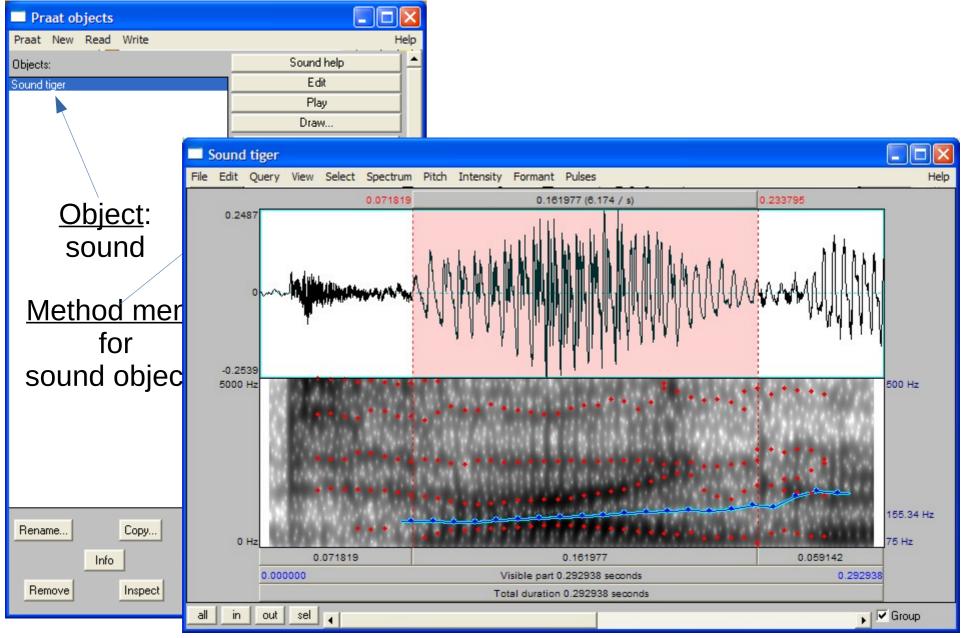
2022-02-28, JNU, Guangzhou

SELECTING PART OF A SOUND OBJECT



2022-02-28, JNU, Guangzhou

SELECTING PART OF A SOUND OBJECT

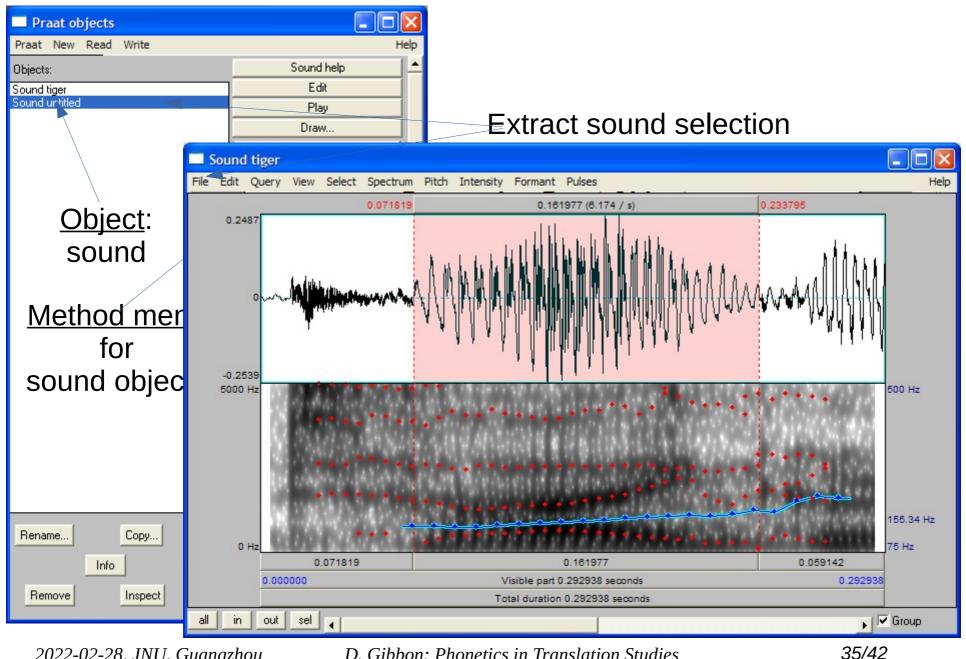


2022-02-28, JNU, Guangzhou

D. Gibbon: Phonetics in Translation Studies

34/42

CREATING A NEW PRAAT OBJECT



2022-02-28, JNU, Guangzhou

PRAAT: BASIC FUNCTIONALITY

Input:

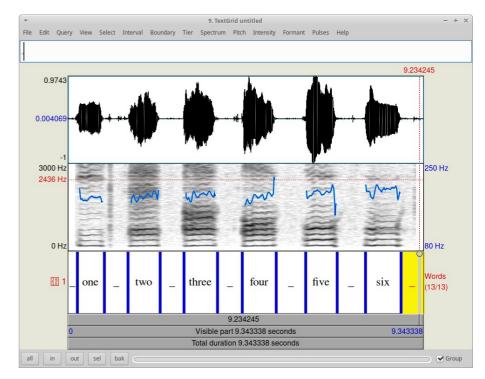
- recording speech from microphone or other sources
- reading from files

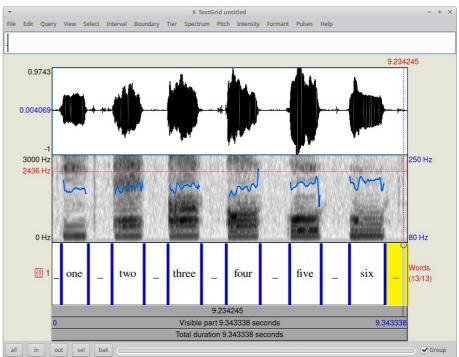
Methods:

- waveform selection and analysis
- spectral analysis
- frequency and intensity analysis
- transcription and annotation of speech
- speech synthesis

• Output:

- saving speech files
- saving files with analysis results:
 - annotations (TextGrid files)
 - fundamental frequency
 - spectral information

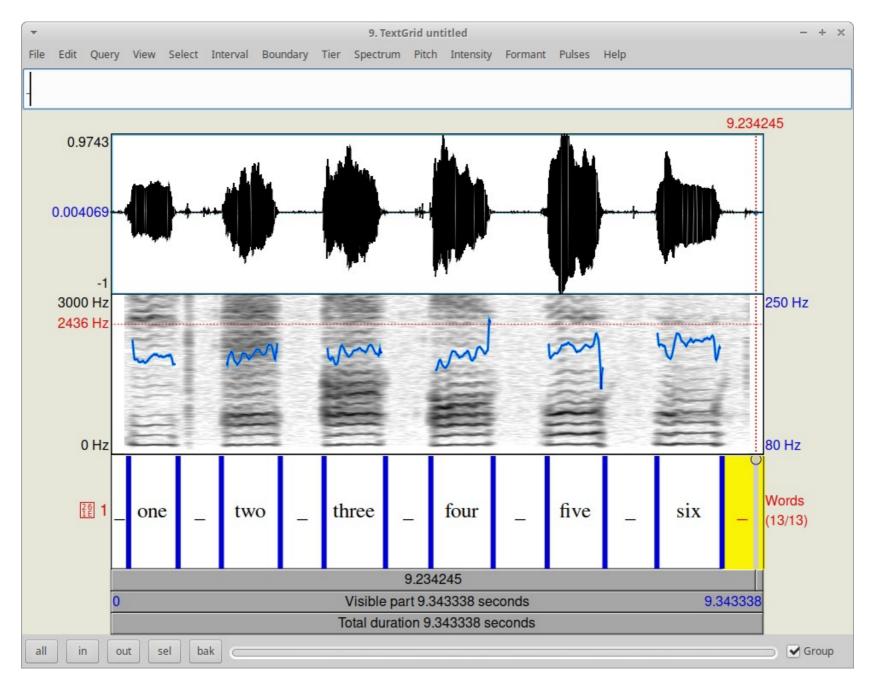




36/42

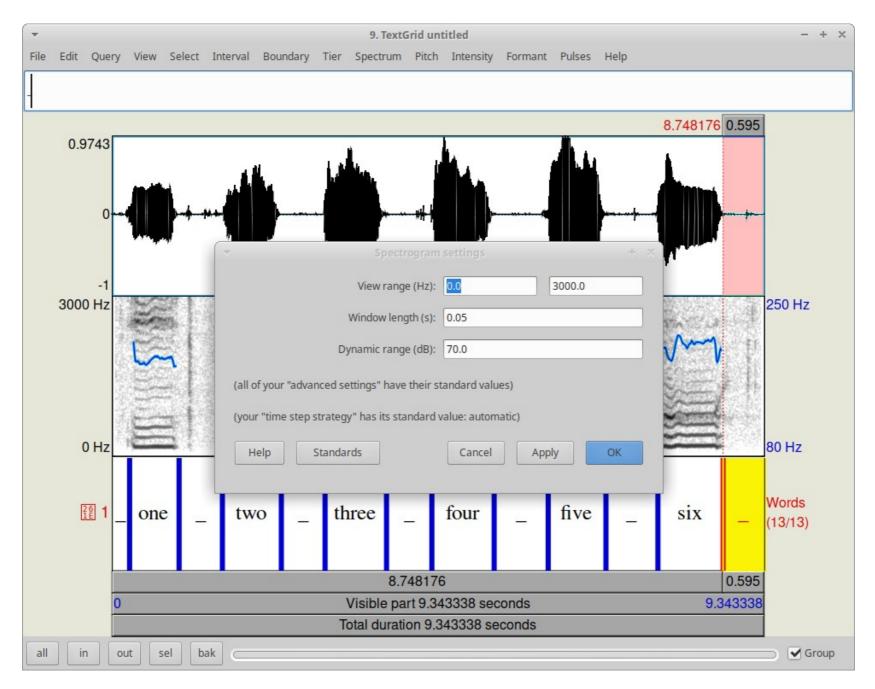
2022-02-28, JNU, Guangzhou

RECORDING SPEECH



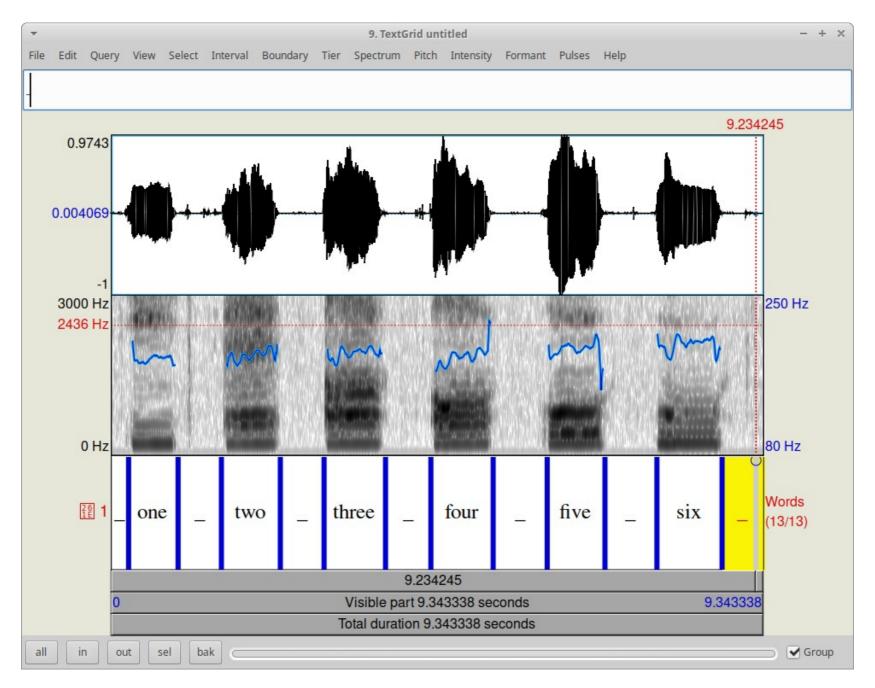
2022-02-28, JNU, Guangzhou

RECORDING SPEECH



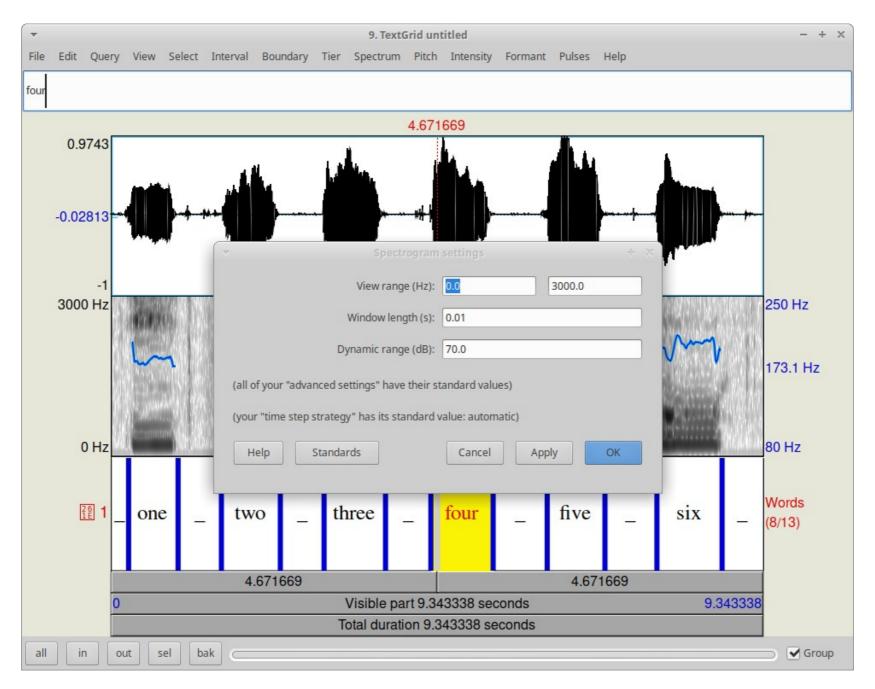
2022-02-28, JNU, Guangzhou

RECORDING SPEECH



2022-02-28, JNU, Guangzhou

VISUALISING SPEECH



2022-02-28, JNU, Guangzhou

PRACTICAL PRAAT

THANKS – NOW PLEASE PRACTICE !

